



Top 20 TLDs of 2024

TLD and Registrations

1.	.com	3,661,899	11click	144,804
2.	.shop	721,532	12. .me	143,244
3.	.xyz	519,800	13. .co ,	119,134
4.	.site	371,021	14fun	113,962
5.	.org	323,537	15. .lol	104,167
6.	.info	271,127	16. .us	93,226
7.	.online	261,399	17co.uk	75,439
8.	.store	249,892	18. .sbs	70,023
9.	.net	227,271	19live	68,049
10.	.pro	202,737	20. .cfd	63,122





.COM vs non-dot-com Registrations



Top 15 gTLDs and top 15 ccTLDs of 2024

gTLD	Registrations	ccTLD	Registrations
1com	3,661,899	1. . me	143,244
2shop	721,532	2. .co	119,134
3. .xyz	519,800	3us	93,226
+ 4site	371,021	4. . ai	52,715
5. .org	323,537	5. .io	44,051
6online	261,399	6. .ca	41,470
7. .info	271,127	7. .cc	40,339
8store	249,892	8. .de	39,516
9. .net	227,271	9. .in	29,722
10. .pro	202,737	10. .id	21,972
11click	144,804	11. . uk	13,817
12. .fun	113,962	12. . nl	12,970
13. .lol	104,167	13. .eu	11,991+
14. .sbs	70,023	14. .my	6,545
15. .live	68,049	15. .gg	5,461





TLDs with best renewal rates

	TLD	rate		TLD	rate	
1.	.dev	57%	9.	.com	32%	
2.	.ca	54%	10.	.in	32%	
3.	.app	47%	11.	.co.uk	30%	
4.	.io	46%	12.	.tech	29%	
5.	.gg	45%	13.	.uk	29%	
6.	.tv	45%	14.	.art	27%	
7.	.org	36%	15.	.de	24%	
8.	.net	35%	16.	.cc	23%	

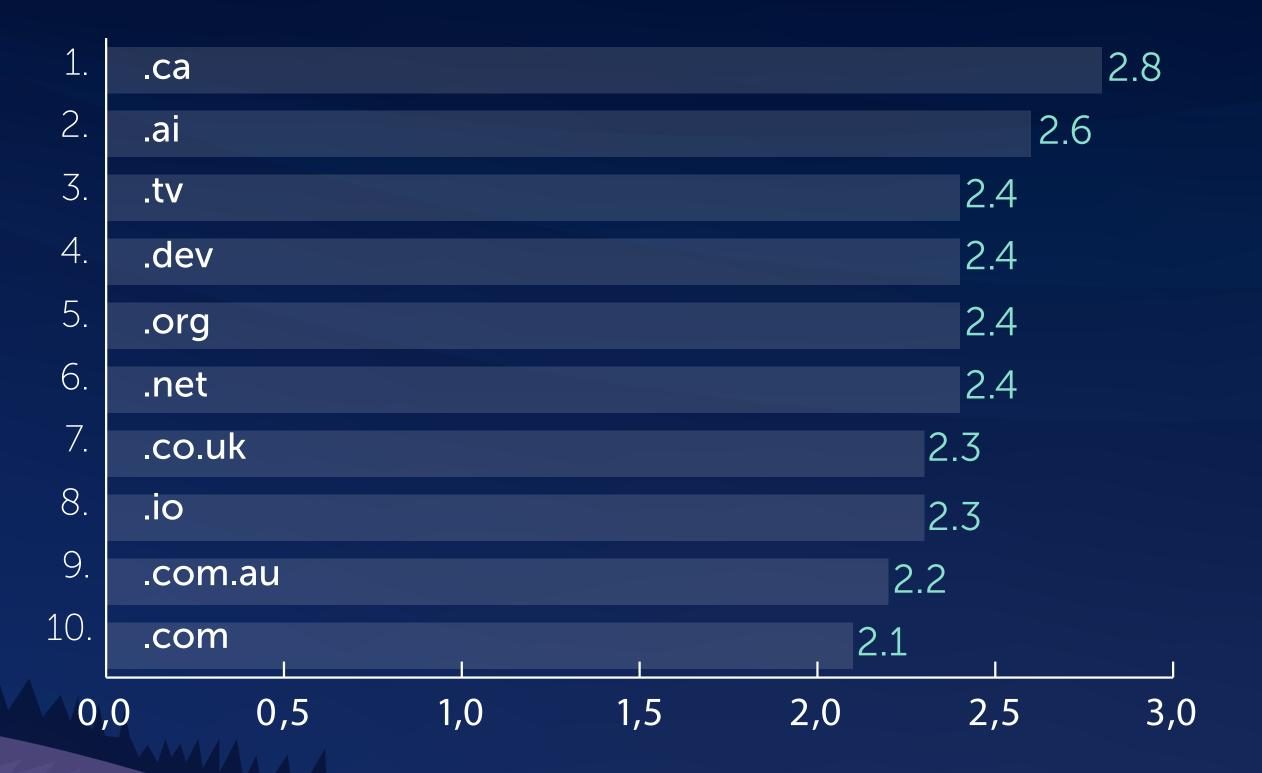




*Based on domains registered in the period of January 1, 2023 - December 3, 2023 which were due to renew in January 1, 2024 - December 3, 2024. *Includes only TLDs that had more than 3000 renewals over the past year.

Top 10 high-retention TLDs

Rank Tld average years owned by the customer

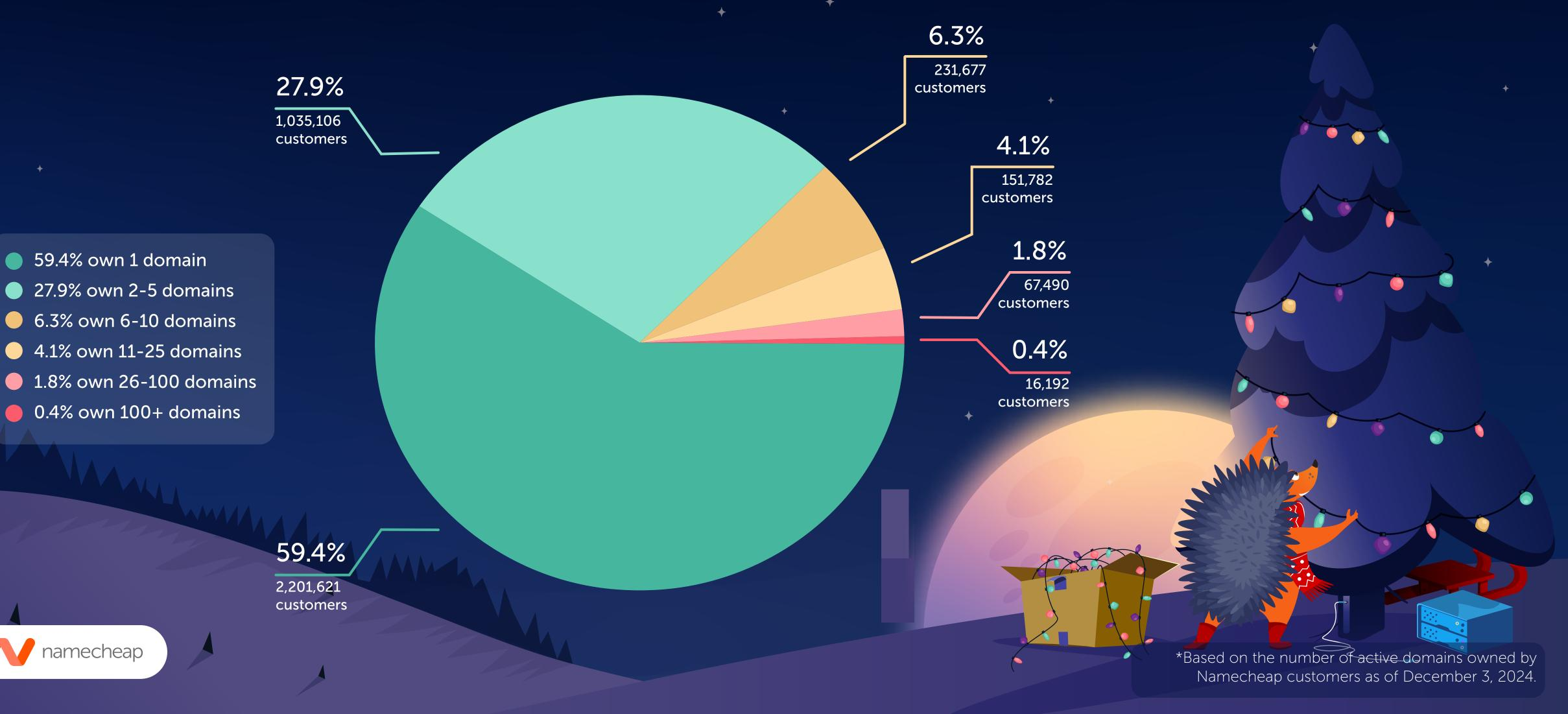







*TLDs with the longest periods of ownership by a single customer over the last 10 years (from January 1, 2015 to December 3, 2024) *Includes only TLDs that had more than 100,000 registrations and renewals since January 1, 2014

Namecheap customer domain ownership in 2024







telepath.com \$100,501

total auction volume
104,411 sales



*Based on domains sold on the Namecheap Market via auction between January 1, 2024 and December 3, 2024.

New TLDs launched by Namecheap in 2024





*Based on all new TLDs launched by Namecheap from January 1, 2023 to December 3, 2024.

Top 5 TLDs by category in 2024

Tech

.net

.ai

.io

.app

.dev

Online Business

.com

.shop

.xyz

.online

.store

Internet

.site

.click

.live

.website

.digital

Art & Culture

.art

.life

.ink

.design

.studio

Academic & Education

.info

.wiki

.bio

.academy

.college

Organization & Community

.org

.CO

.vip

.club

.network

Professional & Personal

.pro

.me

.space

.id

.blog

Creative & Funny

.lol

fun

icu

.monster

.wtf






All information presented in this report was the best available to Namecheap at the time of publication and was fact-checked as correct at this time.

The report is based only on Namecheap's proprietary data and reflects the overall state of the domain industry globally.

Additionally, references to past statistics may incorporate corrections to information previously reported by Namecheap, based on new information learned since these publications.

Visit namecheap.com to learn more about its products and services, or contact pr@namecheap.com with any questions.



Namecheap.com © 2024 Namecheap, Inc. All rights reserved. Namecheap, the Namecheap logo, and other trademarks, service marks, and designs are registered or unregistered trademarks of Namecheap, Inc. All other trademarks are property of their respective owners.